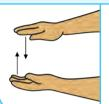



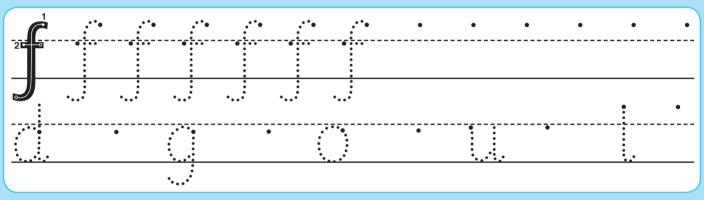
# F f



### **ACTION**

Slowly bring your hands together to mime an inflatable fish deflating, and say ffffff.





fit fun

puff

soft

Say the word for each picture. Three have a /f/ sound in them. Cross out the one that does not.








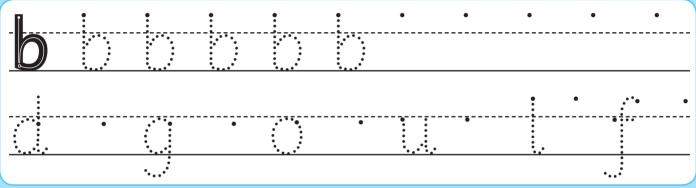




### **ACTION**

Pretend to hit a ball with a bat, saying





big

bag

bell

crab

Say the word for each picture. Three have a /b/ sound in them. Cross out the one that does not.

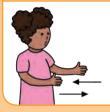









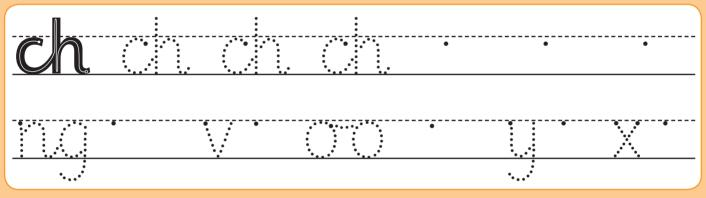
## ch



### **ACTION**

Move your arms at your sides like a steam train, saying *ch, ch, ch, ch.* 





chop
chain
torch
bunch

Write the letters for the /ch/ sound in the correct dot.


Colour in the correct number of sounds for each word.

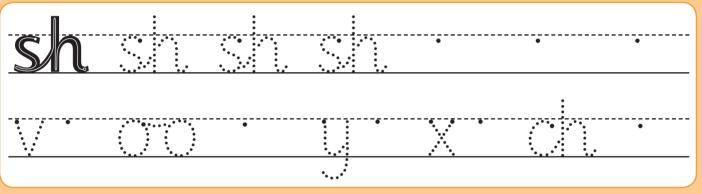




### **ACTION**

Place your index finger against your lips, and say shshshsh.





dish shop sheep brush

Colour in the correct number of sounds for each word.
Write the letters for the /sh/ sound in the correct dot.

## Tricky Words 2



Read the words and underline the tricky bit.




Now try writing them. Say the word each time, listen for the sounds and remember how to write the tricky bit.

<b>Look</b> Find the tricky bit.	Copy then Cover	Write then Check	Have another go!
I	•••••		
was	WOS		
to	•		
do			
are	ore .		
all	all		

### Reading and Writing

1 Read the words and draw pictures to match.



2 Choose the right word and write it underneath the picture. Colour the pictures in.



Ages 4+

## Learn to read and write with the Jolly Phonics Pupil Books

Three write-in pupil books provide fun and engaging lesson activities for young children in their first year of learning to read and write.

### The daily lessons in Pupil Book 1

- Introduce the 42 main letter sounds of English, each with its own story and action.
- Show children how to use their letter-sound knowledge to read and write simple regular words.
- Teach the first set of tricky words. Children learn to blend the sounds and identify the tricky part.
  - Come with step-by-step lesson plans and comprehensive support, provided in the Jolly Phonics Teacher's Book.

satipn
ckehrmd
goulfb
aijoaieeeor
zwngvoooo
yxchshthth
quouoiueerar



This material is recommended by Cambridge Assessment International Education to support the Cambridge Primary English curriculum framework.

## Phonics.

To see the full range of Jolly Phonics products, visit our website at www.jollylearning.co.uk

© Sue Lloyd and Sara Wernham 2010 (text)
© Lib Stephen 2010 and Yoana Gurriz Muñoz 2020 (illustrations)

Tailours House, High Road, Chigwell, Essex, IG7 6DL, UK
Tel: +44 20 8501 0405 Fax: +44 20 8500 1696
82 Winter Sport Lane, Williston, VT 05495, USA
Tel: +1-800-488-2665 Fax: +1-802-864-7626
Printed in China. All rights reserved.

www.jollylearning.co.uk info@jollylearning.co.uk ISBN 978-1-84414-716-8



Reference: JL7168